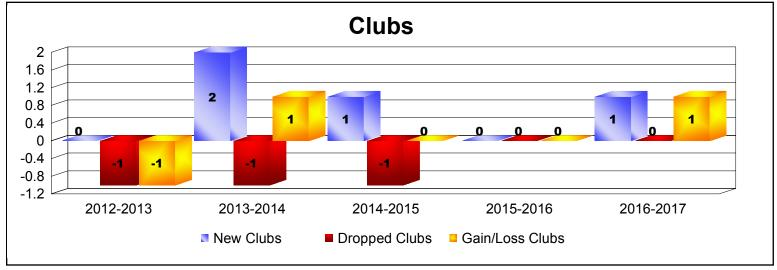
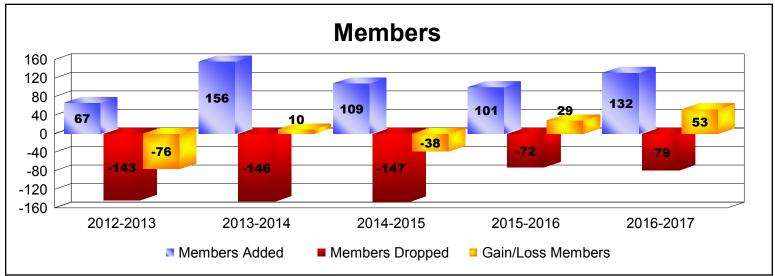
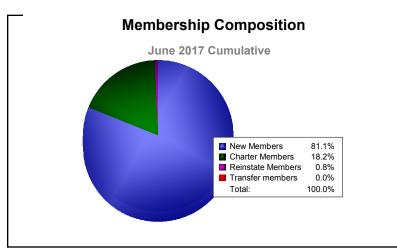
District 129

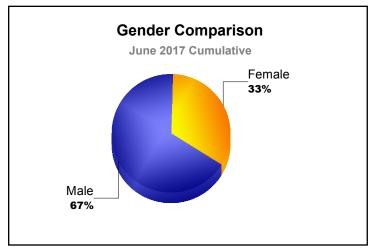
As of June 2017 Cumulative

Year	New Clubs	Dropped Clubs	Gain/ Loss Clubs	New Members	Charter Members	Reinstate Members	Transfer Members	Total Member Added	Total Members Dropped	Gain/ Loss Members
2012-2013	0	-1	-1	65	1	0	1	67	-143	-76
2013-2014	2	-1	1	99	51	0	6	156	-146	10
2014-2015	1	-1	0	81	22	2	4	109	-147	-38
2015-2016	0	0	0	99	1	0	1	101	-72	29
2016-2017	1	0	1	107	24	1	0	132	-79	53
Average	1	-1	0	90	20	1	2	113	-117	-4









MBR0065 Page 1 of 1 7/21/2017 12:49:52PM